

Luminaire Design using TracePro

Accelerate Time-to-Market with Optimal Lighting Designs

TracePro is award-winning opto-mechanical software used for design, analysis, and optimization of optical and illumination systems. With its intuitive CAD interface and powerful features like 2D/3D interactive optimizers, TracePro offers a sophisticated and powerful optical design environment combined with a short learning curve to accelerate product time-to-market.

TracePro offers luminaire designers the most accurate and comprehensive design environment available. Luminaire design often involves strict adherence to system performance criteria, including spatial and angular light output distribution, uniformity, intensity, and spectral characteristics, along with aesthetic factors, such as lit and unlit appearance. TracePro gives luminaire designers the confidence that the performance and aesthetics of finished products will concur with the simulated design without costly prototype iterations.

Luminaire Mechanical Design can be accomplished using TracePro's interactive solid modeling facility with its familiar and intuitive CAD interface or importing models from popular CAD Programs, such as SolidWorks, ProE, and AutoCad. In addition to the import capability, the TracePro Bridge™ for SolidWorks, encapsulates optical and mechanical properties in the same CAD file for seamless and parallel interoperability between TracePro and SolidWorks.

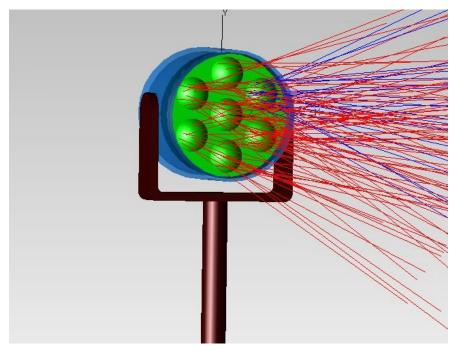
Light Sources and Surface Properties are represented as grid, surface, or ray file sources using ray data derived from measurements. Source specification can also be accomplished using actual source geometry and defined completely using the TracePro sketch facility. Source and material properties of commercially available lamps, LEDs, optical components, plastics, metals, and epoxies can be utilized in TracePro from its properties database.

Use Lens and Reflector Design to optimize lenses, reflectors, and sources based on lighting product performance criteria and industry standards. Analyze output efficiency at the component and system levels for illuminance and candela distributions.





2D and 3D Design Optimization starts with the user sketching an initial luminaire design using the sketch utility. Once you define optimization variables. variable limits are displayed graphically on the design for visual confirmation before and during optimization. This ensures that control and segment variable points do not overlap during the iterative optimization process, which greatly reduces the possibility of creating an unmanufacturable design.



LED Spot Lamp

TracePro's 2D and 3D
Optimizers are highly intuitive tools easily mastered by any optical design engineer. The main functions of the tools include:

Surface List: includes available surface types used to draw the objects, such as Planar, BSpline (free, X, Y, XY), Parametrized (biconic surface), 2D profile (asymmetric, symmetric, elliptical), and user-defined Path (2D, 3D).

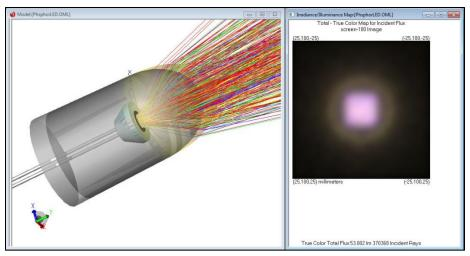
Object View: creates objects from the surface list using Radial Symmetry, Extrusion, Lens, Sweep, and Biaxial methods; establishes initial parameters that can be adjusted in the Property Editor.

Property Editor: varies depending on the selection, but generally includes origin, tilt center and angle (X, Y, Z), tilt then shift, thickness, material type, surface properties, draft angle, and refractive index.

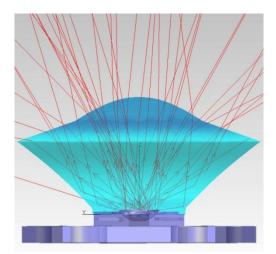
Optimization: uses operands to specify values on which to optimize, including: flux, color space (CIE), irradiance distribution, irradiance profile, intensity, candela profile, and uniformity; allows you to define your own optimization targets.







LED Phosphor model with True Color Display of Incident Flux



LED TIR Lens

Lambda Research Corporation, a privately-held company founded in 1992, is an industry leader in optical analysis, illumination system design and analysis, and custom software development. Lambda Research Corporation publishes TracePro®, an award-winning opto-mechanical design software used for designing and analyzing illumination and optical systems. TracePro streamlines the prototyping-to-manufacturing process by combining an intuitive 3D CAD interface, advanced utilities, and seamless interoperability with other mechanical design programs.

